INVISACOUSTICS™

Acoustical Ceiling Panels smooth texture





CAD/Revit® drawings at: armstrongceilings.com/cadrevit



InvisAcoustics™ 24" x 48" acoustical panels in White

Smooth-textured, hidden acoustical solution that installs direct-to-deck multiple ways while maintaining exposed structure designs and reducing noise.

KEY SELECTION ATTRIBUTES

- · Concrete Visual Get hidden acoustics with the look of raw concrete
- · Install InvisAcoustics™ panels direct-to-deck multiple ways using:
- Recommended adhesive
- Hat channel
- Furring strips

PANEL COLORS

- FrameAll™ Drywall Grid
- · InvisAcoustics wall installation -6' from the ground or higher
- · Good acoustical absorption -NRC up to 0.75
- Install InvisAcoustics panels on Trusses and I-Beams for added acoustics while maintaining an exposed structure visual
- · InvisAcoustics panels are part of the Sustain® portfolio and meet the most stringent industry sustainability compliance standards today
- · Field paintable panels can be painted the same color as the deck for hidden acoustics

· Mold- and mildew-resistant surface · Fastener allows for easy installation

FASTENER COLORS

Due to printing limitations, shade may vary from actual product.



White (WH)



























Mill Finish















to wall, deck, or I-beam without over-driving and damaging panel

· CleanAssure™ family of products -

includes disinfectable panels,

suspension systems, and trim

· Smooth, clean durable finish -

Scratch-resistant

Soil-resistant

- · USDA Biobased Product 95%
- · Made in the U.S.A. of domestic and global content
- · Build America, Buy America (BABA) Act compliant

TYPICAL APPLICATIONS

- · Exposed structure
- · Open plenum offices
- · Painted decks
- · Drywall spaces requiring acoustical correction
- · Panels cut easily to fit into any space
- · Retail
- · Hospitality

NOTE: Ceiling Panels are dye-lotted and should be separated by dye lot. Do not mix.

DETAILS





- 1. InvisAcoustics™ panel in White
- 2. InvisAcoustics panel in Concrete

INVISACOUSTICS™

Acoustical Ceiling Panels smooth texture

VISUAL SELECTION





Declare.

PERFORMANCE level of performance.

Dots represent high



Calculate sustainability with Ecomedes armstrongceilings.com/ecomedes

LOCATION DEPENDENT

				(White only)	Bio- Block	Humi- Guard+		CleanAssure™ Disinfectable Panels	DUI	RABILI	ΤΥ	E	
	Item No.	Dimensions (Inches)	Fire Rating	Light Reflect	Anti-Mold/ Mildew	Sag Resist	Certified Low VOC Emissions	Fog	Impact	Scratch	Soil	Recycle Program	10-Yr Warranty
INVISACOUSTICS™ Standard Sizes	1212WH	24 × 48 × 3/4"	Class A	N/A	•	•	۰	•	·	•	·	•	•
3/4" Square (on 48" sides)													
3/4" Square (on 24" sides)	1212BL	24 × 48 × 3/4"	Class A	N/A	•	•	•	•	٠	٠	۰	•	۰
	1212CE1	24 × 48 × 3/4"	Class A	N/A	۰	٠	۰	٠	٠	٠	٠	•	٠
3/4" Square	1212FP	24 × 48 × 3/4"	Class A	N/A	۰	Std	۰	•	۰	٠	٠	•	•

ACOUSTICAL INFORMATION

Panel Thickness	NRC (=	Mounting Methods
3/4"	0.75	D-20
3/4"	0.70	А

ACCESSORIES

Description Wall, Deck, and I-Beam -Mill Finish (1221) "All-in-One" self-stopping fastener Colors (1221__) Fasteners must be ordered separately 100pcs/ctn Truss Fastening Kit Mill Finish (1222) Colors (1222 Kits must be ordered separately 20pcs/ctn

ACCESSORIES (By Others)

Recommended Adhesive -

Titebond® GREENchoice™ Acoustical Ceiling Tile Adhesive

PHYSICAL DATA

Material

Wet-formed mineral fiber

Surface Finish

Factory-applied latex paint (Items 1212WH, 1212BL) Factory-applied scrim (Items 1212FP, 1212CE1)

Fire Performance

Class A: ASTM E84 and CAN/ULC S102 surface burning characteristics. Flame Spread Index 25 or less. Smoke Developed Index 50 or less (UL labeled except field-painted panels.)

ASTM E1264 Classification

Type A5, Form 2, Pattern E; Fire Class A

Humidity/Sag Resistance HumiGuard® Plus ceiling panels are recommended for areas subject to high humidity, up to, but not including, standing water and outdoor applications (excludes Item 1212FP).

Anti-Mold/Mildew

Ceiling tiles with BioBlock performance resist the growth of mold and mildew on the tile surface.

High Recycled Content

Contains greater than 50% total recycled content. Total recycled content based on product composition of post-consumer and pre-consumer (post-industrial) recycled content per FTC guidelines.

VOC Emissions

Third-party certified compliant with California Department of Public Health CDPH/EHLB/Standard Method Version 1.2, 2017. This standard is the guideline for low emissions in LEED*, WELL Building Standard*, Living Building Challenge* (LBC), CalGreen Title 24, ANSI/ASHRAE/USGBC/IES Standard 189; ANSI/GBI Green Building Assessment Protocol

Field Painting Considerations Recommend Sherwin-Williams® Waterborne Acrylic Dry Fall (B42W1) or substitute Alkali based, flat latex paint with similar properties. Field painting may alter acoustical and fire performance.

Recommended Spread Rate per Coat:

Wet Mils: 3.5-5.0 Dry Mils: 1.5-2.0

Installation Considerations

Install using all-in-one screw (1221) on furring. Panels can be butted short edge to short edge or long edge to long edge. Due to directionality, do not butt short edge to long edge. Factory-painted ceiling panels are dye-lotted and should be separated by dye lot. Do not mix. It is recommended to install wall panels at least 6' above finished floor to avoid contact.

Avoid applying direct-apply panels to a newly painted ceiling. Glossy painted surfaces must be abraded. For painted or sealed surfaces, install a small test area and observe after 12 hours. For plaster ceilings, plaster must be painted, non-chipping, and smooth.

Design Considerations
Factory painted product has short edges that are reverse tegular; butting the boards 24" edge to 24" edge will show a notch that will appear to be a 0.450" x 0.385" cutout.

Acoustical Performance D-20 mounting achieves NRC 0.75 performance. Flush mount (A mounting) achieves NRC 0.70 performance.

Application Consderations

Variation in pattern and color among panels may occur due to the printing process of concrete look (CE1) panels. Pattern repeat is every 6 ft.

Insulation Value R Factor – 3.2 (BTU Units) R Factor – 2.9 (Watts Units)

Cleaning and Disinfecting
Cleaning and CDC approved disinfecting options
available on armstrongceilings.com/cleaning

10-Year Warranty

System warranty when installed with Armstrong® suspension systems and accessories. Direct-Apply installations have a 10-year panel warranty. Details at armstrongceilings.com/warranty

Weight: Square Feet/Carton 1.08 LBS/SF; 48 SF/CTN

Minimum Order Quantity 1 carton



INVISACOUSTICS™

Acoustical Ceiling Panels smooth texture








alculate sustainability with Ecomedes mstrongceilings.com/ecomedes

v emitting/ rentals hting allity oustics

LOCATION DEPENDENT

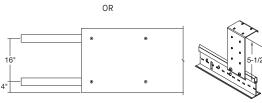
INSTALLATION DETAILS Wall, Deck, or I-Beam

Wall, Deck, or I-Beam





Wall, deck, or I-beam installation using hat channel / furring (D-20 mounting)




Wall, deck, or I-beam installation using FrameAll™ Drywall Grid and uptight clips

NOTE: Installation with FrameAll Drywall Grid and uptight clips allows for a drop of up to 5-1/2" to get around obstructions.

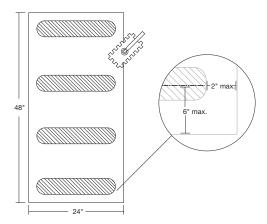
InvisAcoustics™ 24" x 48" acoustical panels in Black

NOTE: For more details, refer to installation instructions at armstrongceilings.com/invisacoustics

Direct Apply



InvisAcoustics™ 24" x 48" acoustical panels in Black



Ceiling and wall installations with recommended adhesive (A-mounting)



SS A S S S

INVISACOUSTICS™

Acoustical Ceiling Panels smooth texture











Truss Installation

LOCATION DEPENDENT





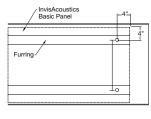
Declare.

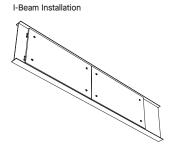
INSTALLATION DETAILS (continued)

I-Beam





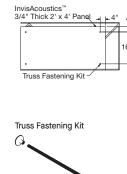


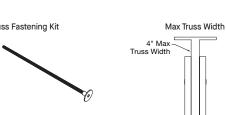


InvisAcoustics™ Panels in Black

Truss







InvisAcoustics™ Panels in Black Truss Installation

NOTE: For more details, refer to installation instructions at armstrongceilings.com/invisacoustics